
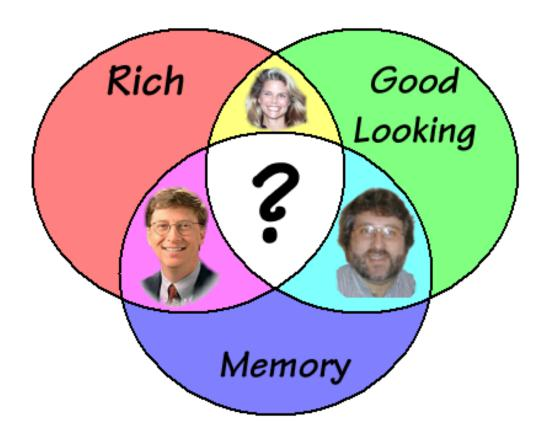
Virtual Memory



Study Chapter 5.4-5.5

You can never be too rich, too good looking, or have too much memory!



Now that we know how to FAKE a FAST memory, we'll turn our attention to FAKING a LARGE memory.

Top 10 Reasons for a BIG Address Space

Micron's

- 10. Keeping The memory division in business.
- 9. To provide unique addresses for every internet host.
- 8. Generates good Comp 411 final problems.
- 7. Performing multiplies via table lookup
- 6. So we never need to run garbage collection
- 5. To emulate a Turning Machine's tape.
- 4. To support lazy programmers.



- 3. Isolating ISA from IMPLEMENTATION
 - details of HW configuration shouldn't enter into SW design
 - HOW MUCH and WHERE memory is
- 2. Usage UNCERTAINTY
 - provides for run-time expansion of stack and heap
- 1. Programming CONVENIENCE
 - create regions of memory with different semantics: read-only, shared, etc.
 - avoid annoying bookkeeping

Lessons from History...

There is only one mistake that can be made in computer design that is difficult to recover from—not having enough address bits for memory addressing and memory management.

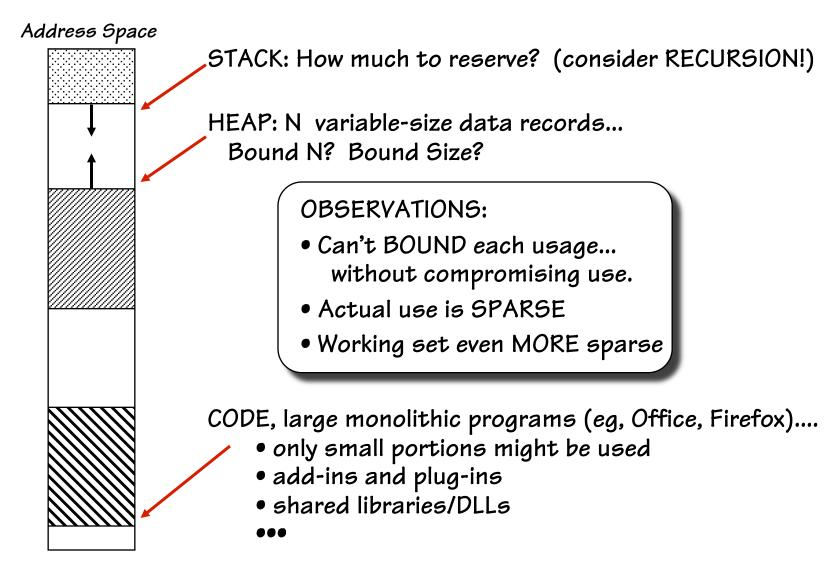
Gordon Bell and Bill Strecker speaking about the PDP-11 in 1976

A partial list of successful machines that eventually starved to death for lack of address bits includes the PDP 8, PDP 10, PDP 11, Intel 8080, Intel 8086, Intel 80186, Intel 80286, Motorola 6800, AMI 6502, Zilog Z80, Cray-1, and Cray X-MP.

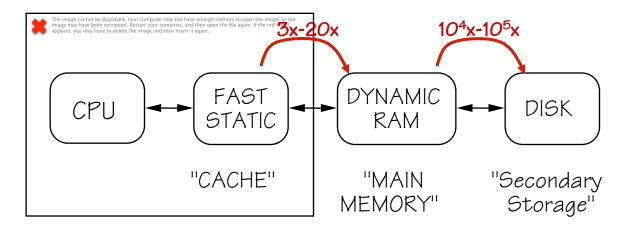
Hennessy & Patterson

Why? Address size determines minimum width of anything that can hold an address: PC, registers, memory words, HW for address arithmetic (branches/jumps, loads/stores). When you run out of address space it's time for a new ISA!

Squandering Address Space



Extending the Memory Hierarchy



So far, we've used SMALL fast memory + BIG slow memory to fake a BIG FAST memory (caching).

Can we combine RAM and DISK to fake DISK sized at near RAM speeds?

VIRTUAL MEMORY

- use of RAM as cache to much larger storage pool, on slower devices
- TRANSPARENCY VM locations "look" the same to program whether on DISK or in RAM.
- ISOLATION of actual RAM size from software.

Virtual Memory

•2³⁰ "Giga" •2⁴⁰ "Terra"

ILLUSION: Huge memory $(2^{32} (4G) \text{ bytes?})^{-1}$

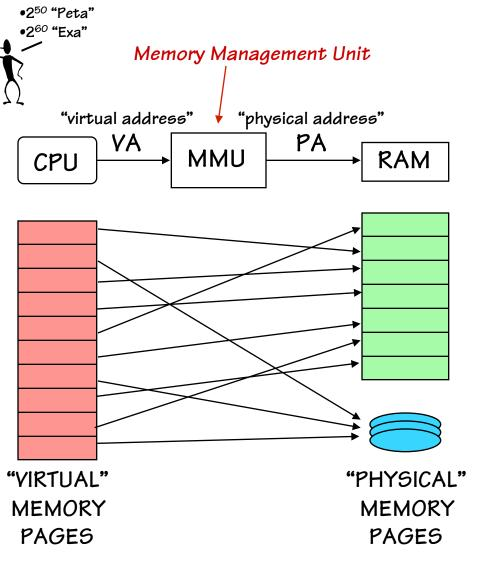
ACTIVE USAGE: small fraction (2²⁴ bytes?)

Actual HARDWARE:

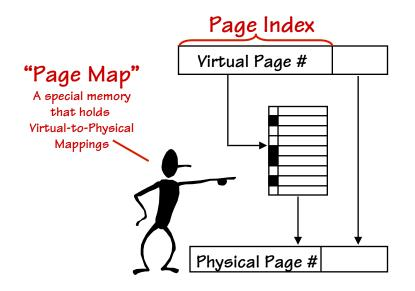
- 2^{31} (2G) bytes of RAM
- 2³⁹ (500G) bytes of DISK... ... maybe more, maybe less!

ELEMENTS OF DECEIT:

- Partition memory into manageable chunks-- "Pages" (4K-8K-16K-64K)
- MAP a few to RAM, assign others to DISK
- Keep "HOT" pages in RAM.



Simple Page Map Design



FUNCTION: Given Virtual Address,

Map to PHYSICAL address

 Cause PAGE FAULT allowing page replacement

OR

(for write-back) R – Resident bit

D - Dirty bit

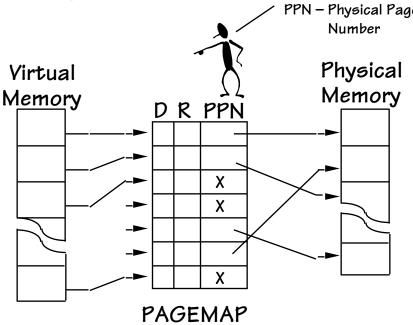
(1 if in main memory) PPN – Physical Page

Why use HIGH address bits to index pages? ... LOCALITY.

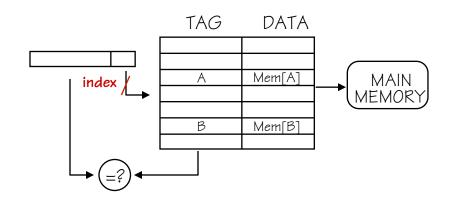
Keeps related data on same page.

Why use LOW address bits to index cache lines? ... LOCALITY.

Keeps related data from competing for same cache lines.

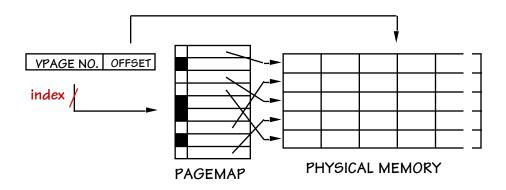


Virtual Memory vs. Cache



CACHE:

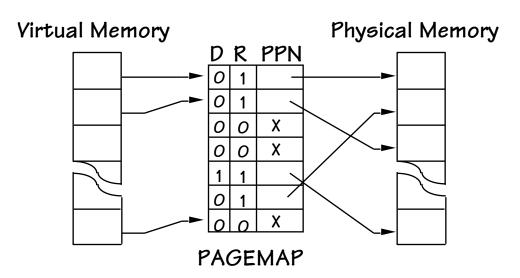
- Relatively short blocks (16-64 bytes)
- Few lines: scarce resource
- miss time: 3x-20x hit time



VIRTUAL MEMORY:

- Disk: long latency, fast xfer
 - \rightarrow miss time: ~10⁵ x hit time
 - → write-back essential!
 - → large pages in RAM
- Lots of lines: one for each page
- Tags in page map,
 data in physical memory

Virtual Memory: A H/W view

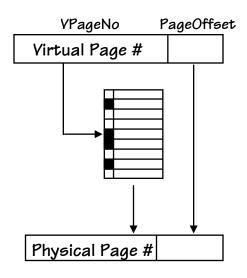


Pagemap Characteristics:

- One entry per <u>virtual</u> page!
- RESIDENT bit = 1 for pages stored in RAM, or 0 for non-resident (disk or unallocated). Page fault when R = 0.
- Contains PHYSICAL page number (PPN) of each resident page
- DIRTY bit says we've changed this page since loading it from disk (and therefore need to write it back to disk when it's replaced)

Virtual Memory: A S/W view

Problem: Translate
VIRTUAL ADDRESS
to PHYSICAL ADDRESS



```
int VtoP(int VPageNo, int PageOffset) {
 if (R[VPageNo] == 0)
    PageFault(VPageNo);
 return (PPN[VPageNo] << p) | PageOffset;</pre>
/* Handle a missing page... */
void PageFault(int VPageNo) {
  int i;
  i = SelectLRUPage();
  if (D[i] == 1)
   WritePage(DiskAdr[i],PPN[i]);
 R[i] = 0;
 PPN[VPageNo] = PPN[i];
 ReadPage (DiskAdr[VPageNo], PPN[i]);
 R[VPageNo] = 1;
 D[VPageNo] = 0;
```

The HW/SW Balance

IDEA:

- devote HARDWARE to high-traffic, performance-critical path
- use (slow, cheap) SOFTWARE to handle exceptional cases

```
hardware

int VtoP(int VPageNo,int PO) {
   if (R[VPageNo] == 0) PageFault(VPageNo);
   return (PPN[VPageNo] << p) | PO;
}

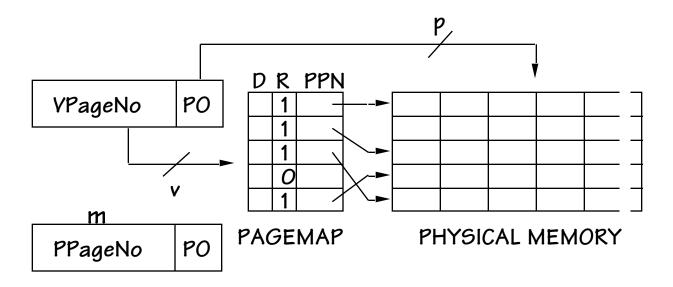
/* Handle a missing page... */
   void PageFault(int VPageNo) {
    int i = SelectLRUPage();
    if (D[i] == 1) WritePage(DiskAdr[i],PPN[i]);
        R[i] = 0;

PA[VPageNo] = PPN[i];
        ReadPage(DiskAdr(VPageNo),PPN[i]);
        R[VPageNo] = 1;
        D[VPageNo] = 0;
}</pre>
```

HARDWARE performs address translation, detects page faults:

- running program is interrupted ("suspended");
- PageFault(...) is called;
- On return from PageFault; running program can continue

Page Map Arithmetic



(v + p) bits in virtual address

(m + p) bits in physical address

2^v number of VIRTUAL pages

2^m number of PHYSICAL pages

2^p bytes per physical page

2^{v+p} bytes in virtual memory

2^{m+p} bytes in physical memory

 $(m+2)2^{\nu}$ bits in the page map

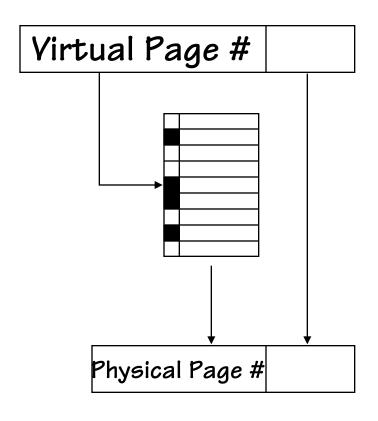
Typical page size: 4K – 128K bytes

Typical (v+p): 32 or 64 bits

Typical (m+p): 27-33 bits

(128 MB - 8 GB)

Example: Page Map Arithmetic



SUPPOSE...

32-bit Virtual address

2¹⁴ page size (16 KB)

2²⁸ RAM (256 MB)

THEN:

Physical Pages =
$$\frac{2^{28}/2^{14} = 16384}{2^{32}/2^{14} = 2^{18}}$$

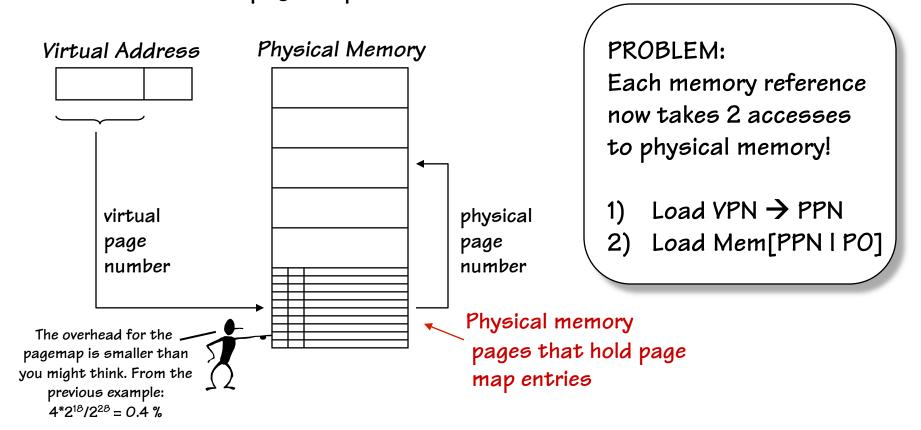
Virtual Pages = $\frac{2^{32}/2^{14} = 2^{18}}{2^{62},144}$

Use SRAM for page map??? OUCH!

RAM-Resident Page Maps

SMALL page maps can use dedicated RAM... but, gets this approach gets expensive for big ones!

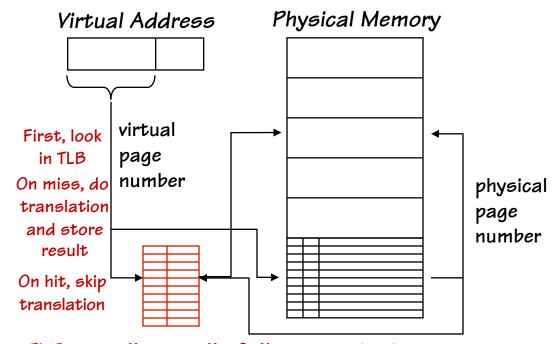
SOLUTION: Move page map into MAIN MEMORY:



Translation Look-aside Buffer (TLB)

PROBLEM: 2x performance hit... each memory reference now takes 2 accesses!

SOLUTION: a special CACHE of recently used page map entries



TLB: small, usually fully-associative cache for mapping VPN→PPN

IDEA:

LOCALITY in memory reference patterns → SUPER locality in references to page map

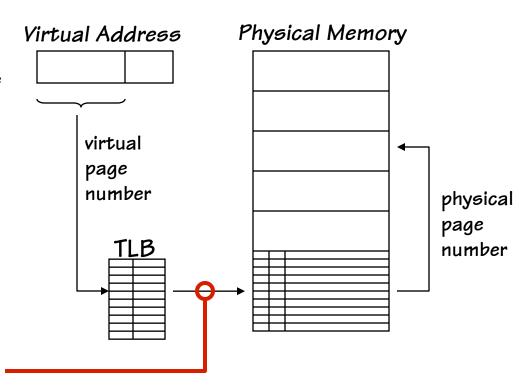
VARIATIONS:

- sparse page map storage
- paging the page map

Optimizing Sparse Page Maps

For large Virtual Address spaces only a small percentage of page table entries contain Mappings. This is because some range of addresses are never used by the application. How can we save space in the pageman?





On TLB miss:

- look up VPN in "sparse" data structure (e.g., a list of VPN-PPN pairs)
- only have entries for ALLOCATED pages
- use hashing to speed up the search
- •allocate new entries "on demand"
- time penalty? LOW if TLB hit rate is high...

Should we do this in HW or SW?

Multilevel Page Maps

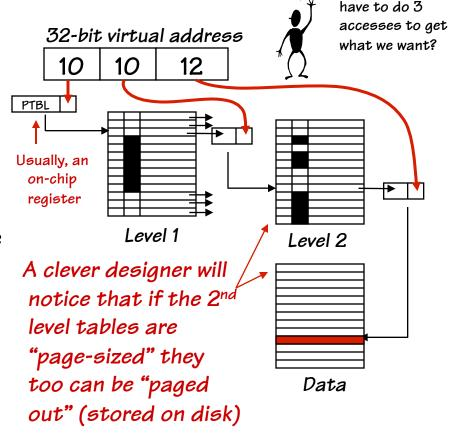
Given a HUGE virtual memory, the cost of storing all of the page map entries in RAM may STILL be too expensive...

SOLUTION: A hierarchical page map... take advantage of the observation that while the virtual memory address space is large, it is generally sparsely populated with clusters of pages.

Consider a machine with a 32-bit virtual address space and 64 MB (26-bit) of physical memory that uses 4 KB pages.

Assuming 4 byte page-table entries, a single-level page map requires 4MB (>6% of the available memory). Of these, more than 98% will reference non-resident pages (Why?).

A 2-level look-up increases the size of the worse-case page table slightly. However, if a first level entry has its non-resident bit set it saves large amounts of memory.



mean we now

Example: Mapping VAs to PAs

Suppose

- virtual memory of 2^{32} (4G) bytes
- physical memory of 2^{30} (1G) bytes
- page size is 2¹⁴ (16 K) bytes

VPN	1	R	D	PPN
	+-			
0	1	0	0	2
1	1	1	1	7
2	1	1	0	0
3	1	1	0	5
4	1	0	0	5
5	1	1	0	3
6	1	1	1	2
7	1	1	0	4
8	1	1	0	1
•••				

1. How many pages can be stored in physical memory at once?

$$2^{30-14} = 2^{16} = 64K$$

2. How many entries are there in the page table?

$$2^{32-14} = 2^{18} = 256K$$

3. How many bits are necessary per entry in the page table?
(Assume each entry has PPN, resident bit, dirty bit)

$$16 (PPN) + 2 = 18$$

4. How many pages does the page table require?

$$(4*2^{18})/2^{14} = 2^6 = 64$$

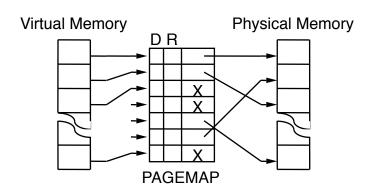
5. A portion of the page table is given to the left. What is the physical address for virtual address 0x0004110?

Contexts

A <u>context</u> is a complete set of mappings from VIRTUAL to PHYSICAL locations, as dictated by the full contents of the page map:



We might like to support multiple VIRTUAL to PHYSICAL Mappings and, thus, multiple Contexts.

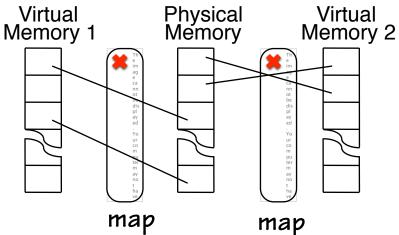


Several programs may be simultaneously loaded into main memory, each in its separate context:

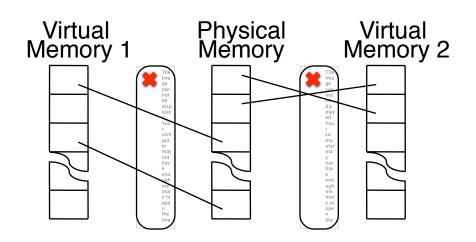
"Context Switch":

Reload the page map!

You end up with pages from different applications simultaneously in memory.



Contexts: A Sneak Preview



Every application can be written as if it has access to all of memory, without considering where other applications reside.

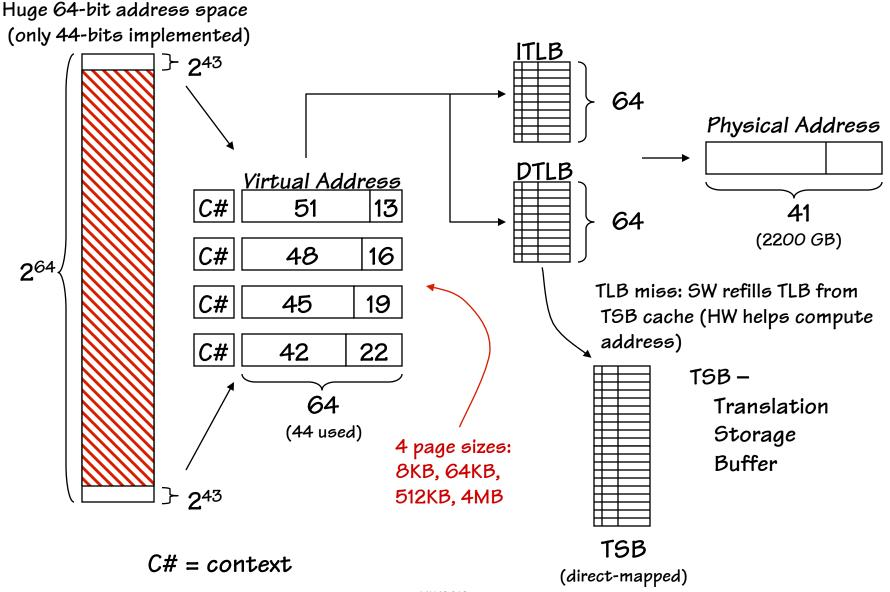
1. TIMESHARING among several programs --

First Glimpse at a VIRTUAL MACHINE

- Separate context for each program
- OS loads appropriate context into pagemap when switching among pgms
- 2. Separate context for OS "Kernel" (eg, interrupt handlers)...
 - "Kernel" vs "User" contexts
 - Switch to Kernel context on interrupt;
 - Switch back on interrupt return.

HARDWARE SUPPORT: 2 HW pagemaps

Example: UltraSPARC II MMU

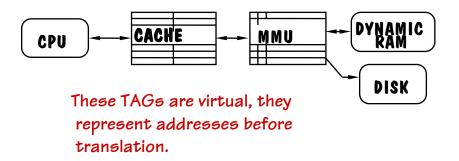


Comp 411 – Spring 2012 4/11/2012 L21 – Virtual Memory 22

Using Caches with Virtual Memory

Virtual Cache

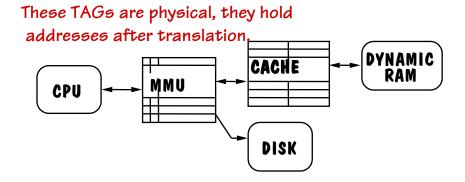
Tags match virtual addresses



- Problem: cache becomes invalid after context switch
- FAST: No MMU time on HIT

Physical Cache

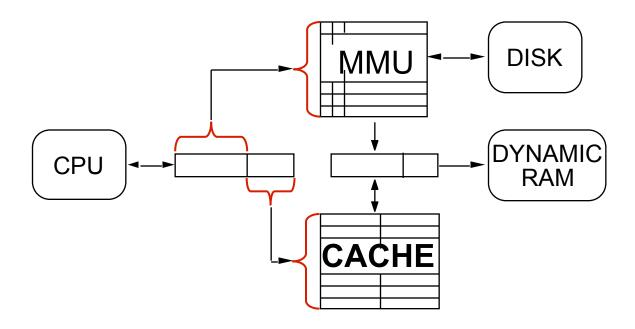
Tags match physical addresses



- Avoids stale cache data after context switch
- SLOW: MMU time on HIT

Counter intuitively perhaps, physically addressed Caches are the trend, because they better support parallel processing

Best of Both Worlds



OBSERVATION: If cache line selection is based on unmapped page offset bits, RAM access in a physical cache can overlap page map access. Tag from cache is compared with physical page number from MMU.

Want "small" cache index → go with more associativity

Summary

Virtual Memory

Makes a small PHYSICAL memory appear to be a large VIRTUAL one

Break memory into managable chunks PAGES

Pagemap

A table for mapping Virtual-to-Physical pages

Each entry has Resident, Dirty, and Physical Page Number

Can get large if virtual address space is large

Store in main memory

TLB - Translation Look-aside Buffer

A pagemap cache

Contexts -

Sets of virtual-to-physical mapping that allow pages from multiple applications to be in physical memory simultaneously (even if they have the same virtual addresses)